Memo

Type of product		
Date of purchase		
Name	Tel	
Address		



REVERSE OSMOSIS SYSTEM



- 01 Introduction of RS-106M-P
- 02 What is reverse osmosis
- 03 Components & Selected filters
- 04 Cartridge filters

 (\mathbf{r})

᠊ᡃᢆᡣᡛᢂ᠋ᡃ᠋᠊ᡣᡛᢂ᠋ᡃᡣᡛ

- 05 The parts of RS-106M-P
- 06 Tubing connection diagram
- 07 Installation diagram
- 08 Change filters
- 09 Change membrane
- 10 Operation regulation
- 12 The functions of Mineral Filter
- 13 FAQ
- 14 Maintenance checking list
- 15 Memo

Thank you very much for selecting Pure-Pro Water Corp. In order to bring the best use of your system, please read the user's manual carefully before installation and follow the regulations.



RS-106M-P Quick-change cartridges RO system

PurePro[®]ROYALRO system uses the most advanced water treatment technology: "Reverse Osmosis". Reverse Osmosis (RO) is recognized as one of the best available technologies for producing best quality drinking water. It's also the same method used by many bottled water companies to make safe and great tasting water. No other home water treatment system can offer you as much protection and reliability.

PurePro®ROYALRO system uses 100GPD membrane which is powerful, fast and excellent efficiency. 100GPD membrane increase the daily production capacity and the speed of RO water production. This allows for better assurance that there is adequate water available when desired, even during heavy use times of the day. PurePro® ROYAL RO with its supreme quality ensures a great waterflow rate with absolutely the least wasting of water.

The newly designed ROYAL RO system is user friendly with design simplicity in mind. It requires no tools for filter changes. Use twist and quick-change cartridge design makes filter changes fast, clean and easy. This space saving allows maximum use of your under counter space.

Specifications

SYSTEM

OSMOSIS

REVERSE

01

PURE-PRO

- Production: 100 GPD/ 378 LPD
- Water storage tank: 3.2gallons / 12.2 liters
- With a booster pump (optional): Input in AC110Volt, 220Volt or 240Volt (50/60Hz)
- Operation pressure: 5-80 psi
- Dimensions: (cm)27.5 (L) x 44.5(H) x 26.5 (W)
- Weight: 8 kg system
 - 4 kg tank

Maintenance	checking list
-------------	---------------

Filters	1st stage	2nd stage	3rd stage	4th stage	5th stage	6th stage

ROYAL Reverse Osmosis Drinking Water Systems





Q: What is the guarantee on the PurePro system ?

The PurePro system (excluding filters) is guaranteed for 1 year for material and workmanship. All defective parts will be replaced free within the first year under natural breakdown. The membrane has one year pro-rated guarantee.

Q: What factors affect the quantity and the quality of the water production?

There are four major variables to consider:

SYSTEM

Reverse osmosis

PURE-PRO

- 1. **Pressure**-The greater the water pressure, the better water quantity and quality it produced. Water pressure of 60 PSI is ideal.
- 2.**Temperature**-76°F is the ideal water temperature for R.O. 40°F water will cause the production of R.O. water to fall to half of that at 76°F. The maximum water temperature recommended is 85°F.
- 3. Total Dissolved Solids (TDS)-The higher the amount of dissolved contaminants in the water, the lower the quantity of water produced. A high level of TOTAL DISSOLVED SOLIDS can be overcome with additional water pressure.
- 4. **Membrane**-Different membranes have different characteristics. Some produce more water than others; some have better contaminant rejection capabilities; some have greater resistance to chemical abrasion for longer life. PurePro system includes TW30-1812-100 The Thin Film Composite (TFC) membranes combine the best of these characteristics and are considered the finest membrane in the world.

Q: Can the PurePro system be connected to an extra faucet?

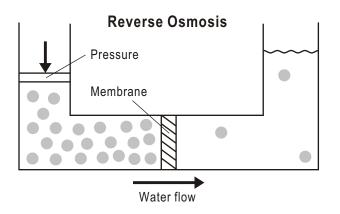
It only takes a 1/4" tee and tubing to run the water to a refrigerator or a extra faucet. Some families run PurePro system to all of their bathrooms.

Q: What does the PureProseries drinking water taste like?

The taste of the PurePro water depends on the amount of contaminants in the tap water originally. If 95% of dissolved minerals and chemicals are removed, the R.O. water may taste like distilled water (no minerals), bottled water (low mineral), or natural spring water (moderate mineral content).

What is reverse osmosis

Reverse osmosis was originally designed to make sea water drinkable for the navy. It is ideal for anyone on a low sodium diet. An R.O. membrane has a pore size much smaller than bacteria virus, or the cryptosporidium parasite. When functioning properly it will remove all microorganisms from tap water and produce sterile water. Reverse osmosis is the reversal of the natural flow of osmosis. In a water purification system, the goal is not to dilute the salt solution, but to separate the pure water from the salt and other contaminants. When the natural osmotic flow is reversed, water from the salt solution is forced to pass through the membrane in the opposite direction by application of pressure-thus the term REVERSE OSMOSIS. Through this process, we are able to produce pure water by screening out the salts and other contaminants.

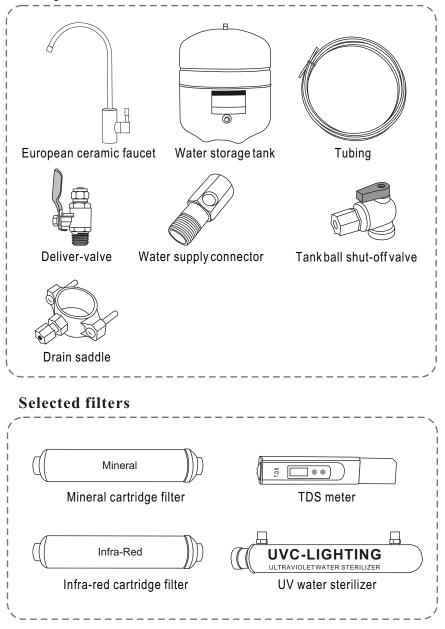


ROYAL Reverse Osmosis Drinking Water Systems









ROYAL Reverse Osmosis Drinking Water Systems



The mineralized water after the Mineralized filter has perfectly balanced proportions of minerals necessary for healthy development of the human body. The Mineralized filter was designed by top specialists in The Military Medical Academy in Taiwan. This filter improves the qualities of clean water by adding necessary health minerals, such as Calcium, Magnesium, Sodium, Potassium, as well as others readily found in many natural mineral waters for proper human development. Mineral filters are mainly installed with RO systems to complement their absolute filtration qualities.

Calcium-It is the basic mineral for building teeth and bones. It allows proper digestion, and is necessary to regulate normal and healthy heart rhythm as well as good functions of arteries and muscles.

Magnesium-takes part in over 300 different biochemical functions inside human bodies. It's a deciding factor for the immune system and proper blood circulation. It prevents cancer related illnesses, atherosclerosis, strokes, and kidney diseases from happening.

Sodium-It is responsible for controlling the water adsorption and retention of a human body as well as proper balance of pH. This is an excellent moderator of blood. Daily absorption of minerals in water doesn't have a major impact on the physiological functions of our body, but it can be a great addition to the regular daily mineral intake with solid foods and supplements.

Technical Specifications:

- Diameter: 53mm
- Length: 254mm
- Max. flow rate: 250 l/24h
- Max. pressure: 6bar
- Max. temperature: 51°C
- Capacity: 6000 liters
- Cations in filtered water:

Ca²⁺: 34mg/l Mg²⁺: 12mg/l

Ng . 12mg/ Na⁺: 22mg/l

- K⁺: 8.5mg/l
- Anions in filtered water:

• Anions in filtered wate CO_3^{2-} : 10mg/l

 SO_4^2 : 0.3mg/l

CI: 0.8mg/l

F⁻: 0.06ma/l



Operation regulation

- A.With everything connected, turn on the water check for leaks.
- B.Make sure the storage tank shut-off valve is "OFF". Open the sink top faucet.
- C.Within a few minutes (up to 15) the water will start to run from the faucet slowly.
- D.Let the water run for at least 30 minutes. This flushes the carbon filters on firsttime use.
- E.After initial flushing, open the shut-off valve on the tank and close the sink top faucet.
- F.Tank will now full of water (usually 2 to 3 hours) after the tank has filled. Open the sink top faucet and drain all water until the storage tank is empty and there is only a small flow from the sink top faucet.*** DO NOTUSE FIRST TANK OF WATER.***
- G.Close the sink top faucet. The system is now ready for use.
- H.Change filters regularly every 6 to 12 months and have the membrane checked annually.

Caution

REVERSE OSMOSIS SYSTEM

(11

PURE-PRO

- 1.Do not use hot water (over 45°C)!
- 2.Do not freeze the machine!
- 3.Switch off electricity and water source if away for more than 5 days, and drain outpure water.

Cartridge filters

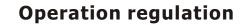
Cartridge Filters	Filter Description	Service Life
Stage 1 5 Micron Sediment Filter	RS300ST With only five micron rating. It is effective in removing dirt, rustand sand particles.	6 Months
Stage 2 GAC Carbon Filter	RS300ND It takes out 99% of the chlorine and organic chemicals. It provides enhanced reduction of taste, odor, and color.	6 Months
Stage3 CTO Carbon Filter	RS300RD It takes out 99% of the chlorine and organic chemicals. It provides enhanced reduction of taste, odor, and color.	6 Months
Stage 4 TFC Membrane	A thin film composite (TFC) high quality membrane that processes 100 gallons per day. It remove the following hard water contaminants that may be present in your water: lead, cooper, barium, chromium, mercury, sodium, cadmium, fluoride, nitrite, nitrate, and selenium.	2 Years
Stage 5 Post Carbon Filter	ter NSF approved. This post carbon filter is designed to improve taste. It removes any residual impurities and odors from the tank and provides a finer conditioning of pure water.	
Stage 6 Mineral Filter	adding necessary health minerals, such as Calcium,	

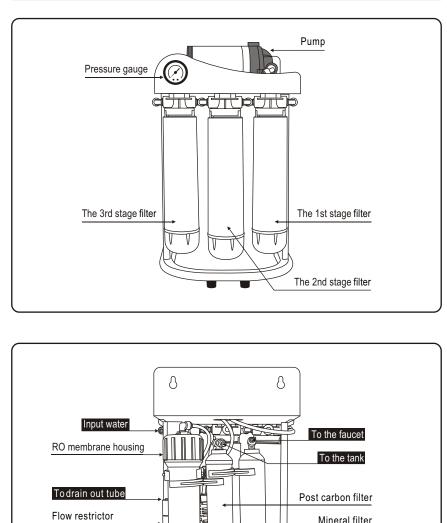
ROYAL Reverse Osmosis Drinking Water Systems

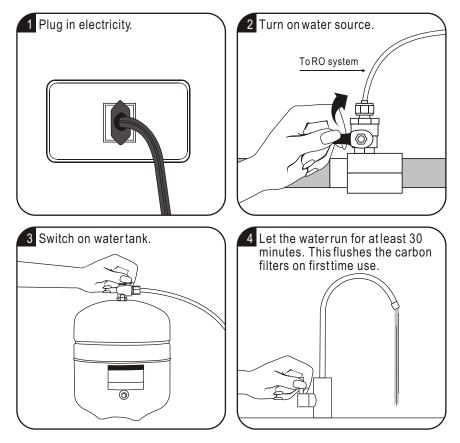




The parts of RS-106M-P







Flow restrictor

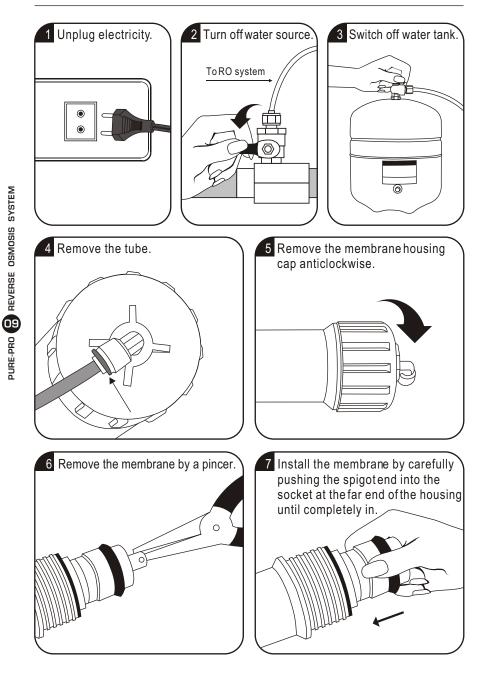
ROYAL Reverse Osmosis Drinking Water Systems

Mineral filter





Change membrane

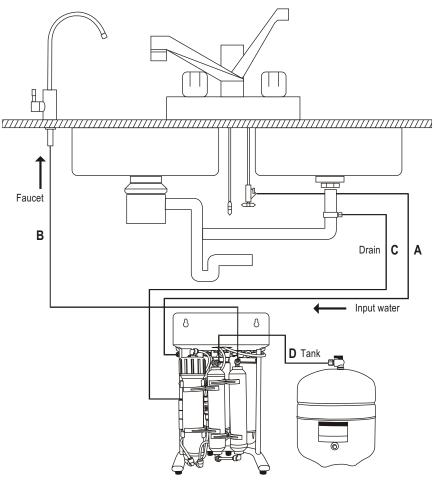


ROYAL Reverse Osmosis Drinking Water Systems

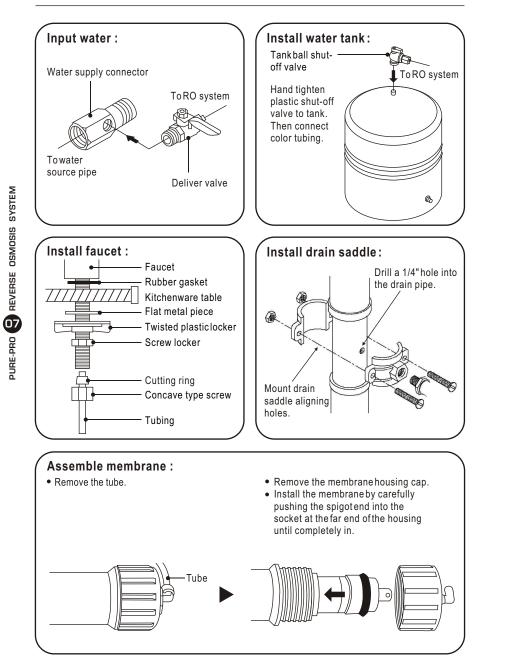


CONNECTING THE COLOR TUBING:

- A. Connect the WHITE tubing to the water supply connector.
- B. Connect the BLUE tubing to the sink top faucet.
- C. Connect the BLACK tubing to the drain saddle.
- D. Connect the RED tubing to the storage tank.



Installation diagram



ROYAL Reverse Osmosis Drinking Water Systems



Change filters

