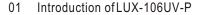


REVERSE OSMOSIS SYSTEM

LUX-106UV-P

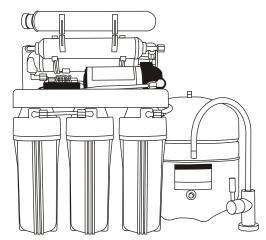
USER'S MANUAL



- 02 What is reverse osmosis
- 03 Components & Selected filters
- 04 The parts of LUX-106UV-P
- 05 Cartridge filters
- 06 Ultraviolet Water Sterilizer
- 07 Tubing connection diagram
- 08 Installation diagram
- 09 Change filters
- 10 Change membrane
- 11 Operation regulation
- 13 FAQ
- 14 Maintenance checking list
- 15 Memo

Thank you very much for selecting Pure-Pro Water Corp.

In order to bring the best use of your system, please read the user's manual carefully before installation and follow the regulations.



Introduction of LUX-106UV-P

Supreme Quality, Luxury RO System

A combination of the best of World. RO and UV system. The UV light will disinfect filtered water at normal flow rate, providing one of the safest filtering systems available. Bacteria, viruses and other micro-organisms are destroyed by interfering with the DNA and RNA in the organisms' reproductive cycles. It cause immediate death for organisms and wipe out their ability to survive and reproduce.

LUX-106UV system provides safe, pure water using Reverse Osmosis Technology. It is one of the finest units in its class. It uses no chemicals or electricity and provides premium water quality. It's capable of removing over 95% of total dissolved solids, +99% of all organic and +99% of all bacteria.

Features

- 100GPD membrane. (Madein USA)
- 3.2 Gallons NSF Standards Water Storage Tank.
- FDA Approved Polypropylene Made Flat Cap Housing (double o'ring).
- Automatic Shut-off Valve, Flow Restrictor, Stainless Steel Check Valve.
- New Euro-Luxury faucet- supreme quality with elegant design.
- · Feed water connector.
- · Drain Saddle Valve.
- Four Color Coded 1/4 inch Tubing for System Connection.
- · Completely Assembled.
- PurePro label with USA Flag.
- 100% Factory Tested and Sterilized Ready for Installation.
- Installation Instruction.

Specifications

Membrane: 100 GPD/ 378 LPD

With a transformer, available in 110Volt, 220Volt or 240Volt (50/60Hz)

· Operation pressure: 5-80 psi

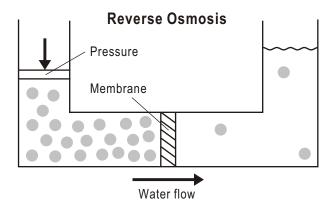
 Dimensions: (cm) 37 (L) x 20 (W) x 45 (H) - System (cm) 28 (L) x 28 (W) x 35 (H)-Tank

Weight: 8 kg - system
 4 kg - tank



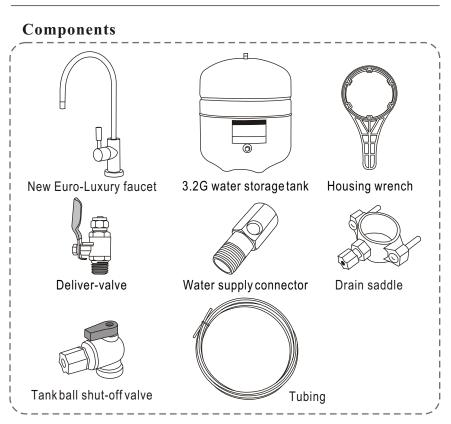
What is reverse osmosis

Reverse osmosis was originally designed to make sea water drinkable for the navy. It is ideal for anyone on a low sodium diet. An R.O. membrane has a pore size much smaller than bacteria virus, or the cryptosporidium parasite. When functioning properly it will remove all microorganisms from tap water and produce sterile water. Reverse osmosis is the reversal of the natural flow of osmosis. In a water purification system, the goal is not to dilute the salt solution, but to separate the pure water from the salt and other contaminants. When the natural osmotic flow is reversed, water from the salt solution is forced to pass through the membrane in the opposite direction by application of pressure-thus the term REVERSE OSMOSIS. Through this process, we are able to produce pure water by screening out the salts and other contaminants.

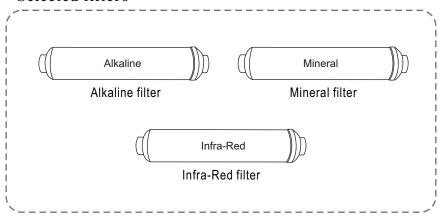




Components & Selected filters

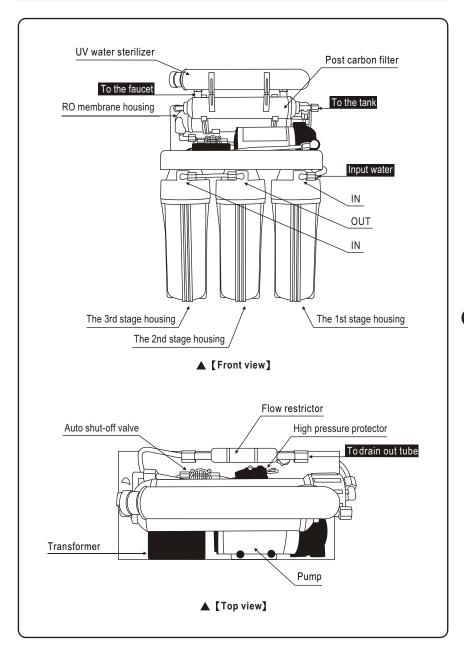


Selected filters





The parts of LUX-106UV-P





Cartridge filters

Cartridge Filters	Filter Description	Service Life
Stage 1 5 Micron Sediment Filter	This 5micron sediment filter is made of 100% pure polypropylene fibers. High capacity filter removes dusts, particles and rusts.	6 Months
Stage 2 Block Carbon Filter	This block carbon filter is composed of high- performance carbon that removes free chlorine, odor, organic contaminants, pesticides and chemicals that contributed to taste and odor.	6 Months
Stage3 1 Micron Sediment Filter	This 1micron sediment filter is made of 100% pure polypropylene fibers. High capacity filter removes dusts, particles and rusts.	6 Months
Stage 4 TFC Membrane	Made in USA. High rejection TFC type membrane with the capacity of producing 100 gallons per day. This membrane removes the following hard water contaminants that may be present in your water: lead, cooper, barium, chromium, mercury, sodium, cadmium, fluoride, nitrite, nitrate, and selenium.	2 Years
Stage 5 Post Carbon Filter	NSF approved. This post carbon filter is designed to improve taste. It removes any residual impurities and odors from the tank and provides a finer conditioning of pure water.	1 Year
Stage 6 UV Water Sterilizer UVC-LIGHTING ULTRAMOLET WATER STERLIZER	1 Year	

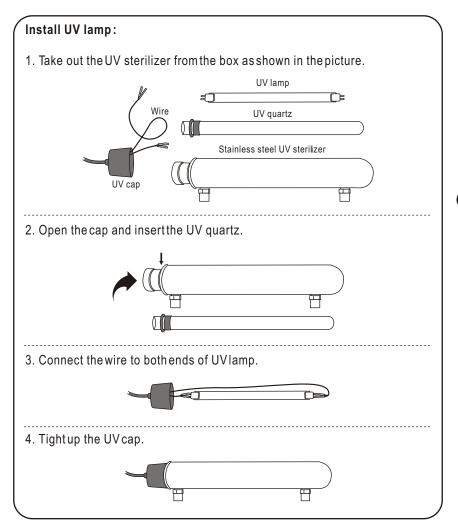




Ultraviolet Water Sterilizer

stainless steel 1gpm uv system

The knack of 1gpm PUREPRO UV system lies in employing the 254nm ultraviolet rays (UV-C) to caused immediate death for organisms or wipe out their ability to survive and reproduce.

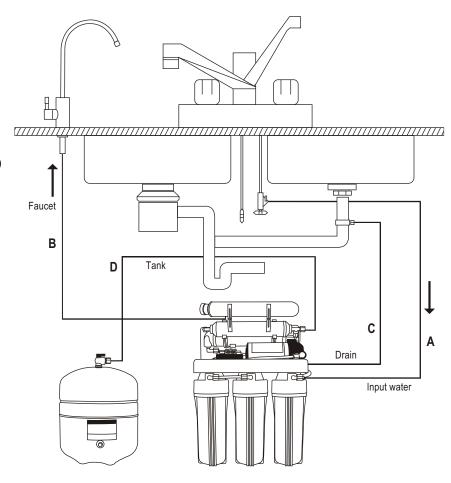




A. Connect the WHITE tubing to the water supply connector.

Tubing connection diagram

- B. Connect the BLUE tubing to the sink top faucet.
- C. Connect the BLACK tubing to the drain saddle.
- D. Connect the RED tubing to the storage tank.

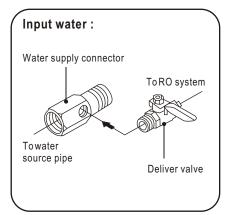


Luxury pump RO system

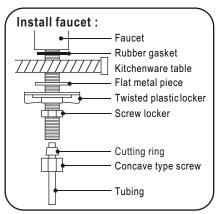


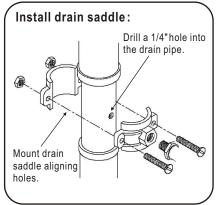
PURE-PRO PREVERSE OSMOSIS SYSTEM

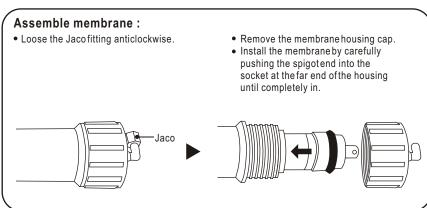
Installation diagram





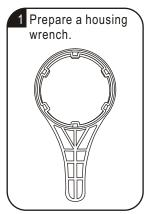


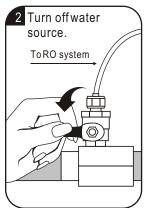




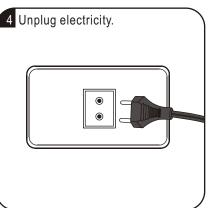



Change filters

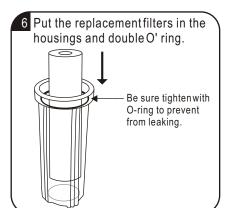


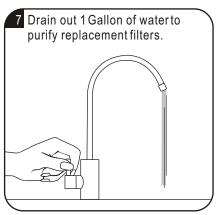






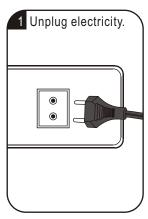


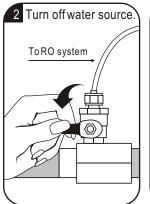




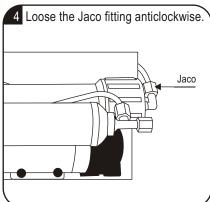


Change membrane













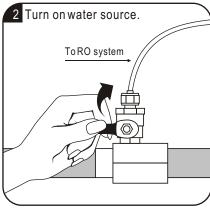





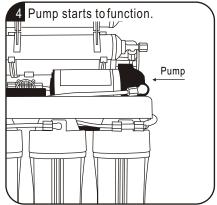



Operation regulation













Operation regulation

- A. With everything connected, turn on the water check for leaks.
- B.Make sure the storage tank shut-off valve is "OFF". Open the sink top faucet.
- C.Within a few minutes (up to 15) the water will start to run from the faucet slowly.
- D.Let the water run for at least 30 minutes. This flushes the carbon filters on first time use.
- E.After initial flushing, open the shut-off valve on the tank and close the sink top faucet.
- F.Tank will now full of water (usually 2 to 3 hours) after the tank has filled. Open the sink top faucet and drain all water until the storage tank is empty and there is only a small flow from the sink top faucet.*** DO NOTUSE FIRSTTANK OF WATER.***
- G.Close the sinktop faucet. The system is now ready for use.
- H.Change filters regularly every 6 to 12 months and have the membrane checked annually.

Caution

- 1.Do not use hot water (over 45° C)!
- 2.Do not freeze the machine!
- 3. Switch off electricity and water source if away for more than 5 days, and drain outpure water.



Q: What is the guarantee on the PurePro system?

The PurePro system (excluding filters) is guaranteed for 1 year for material and workmanship. All defective parts will be replaced free within the first year under natural breakdown. The membrane has one year pro-rated guarantee.

Q: What factors affect the quantity and the quality of the water production?

There are four major variables to consider:

- 1. Pressure-The greater the water pressure, the better water quantity and quality it produced. Water pressure of 60 PSI is ideal.
- 2.**Temperature**-76°F is the ideal water temperature for R.O. 40°F water will cause the production of R.O. water to fall to half of that at 76°F. The maximum water temperature recommended is 85°F.
- 3.Total Dissolved Solids (TDS)-The higher the amount of dissolved contaminants in the water, the lower the quantity of water produced. A high level of TOTAL DISSOLVED SOLIDS can be overcome with additional water pressure.
- 4.Membrane-Different membranes have different characteristics. Some produce more water than others; some have better contaminant rejection capabilities; some have greater resistance to chemical abrasion for longer life. PurePro system includes TW30-1812-100 The Thin Film Composite (TFC) membranes combine the best of these characteristics and are considered the finest membrane in the world.

Q: What is the maintenance schedule for the PurePro system?

The three pre-filter cartridges should be changed every 6 months. The 5 micron sediment cartridge filter is the first one; the second is a carbon cartridge filter, and the third one is a 1 micron sediment filters. (some systems comes with the Extruded carbon filter.) Failure to change the cartridge every 6 months may cause chlorine to destroy the membrane.

Q: What does the PurePro series drinking water taste like?

The taste of the PurePro water depends on the amount of contaminants in the tap water originally. If 95% of dissolved minerals and chemicals are removed, the R.O. water may taste like distilled water (no minerals), bottled water (low mineral), or natural spring water (moderate mineral content).



PURE-PRO R REVERSE OSMOSIS SYSTEM

Maintenance checking list

Filters	1st stage	2nd stage	3rd stage	4th stage	5th stage	6th stage



Memo

Type ofproduct		
Date of purchase		
Name	Tel	
Address		

