Memo

Type of product				
Date of purchase				
Name		Tel		
Address				

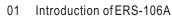
ERS-106 Quick-Change RO Systems





REVERSE OSMOSIS SYSTEM

ERS-106A USER'S MANUAL



- What is reverse osmosis
- Components & Selected filters
- Cartridge filters
- The parts of ERS-106A
- Tubing connection diagram
- Installation diagram
- Change filters
- Change membrane
- Operation regulation
- The functions of Alkaline filter
- FAQ 13
- Maintenance checking list
- 15 Memo

Thank you very much for selecting Pure-Pro Water Corp.

In order to bring the best use of your system, please read the user's manual carefully before installation and follow the regulations.

ERS-106A Quick-change RO system

PurePro® Quick-Change RO system uses the most advanced water treatment technology: "Reverse Osmosis". Reverse Osmosis (RO) is recognized as one of the best available technologies for producing best quality drinking water. It's also the same method used by many bottled water companies to make safe and great tasting water. No other home water treatment system can offer you as much protection and reliability.

Quick-change cartridge filters

** Quick-Change RO systems are so easy to service!!

The newly designed quick-change RO system is user friendly with design simplicity in mind. It requires no tools for filter changes. Use twist and quickchange cartridge design makes filter changes fast, clean and easy. This space saving allows maximumuse of your under counter space.

Specifications

• Production: 50 GPD / 189 LPD

• Water storage tank: 3.2gallons / 12.2 liters

• Operation pressure: 50 - 100 psi

• Dimensions: (cm) 29(L) x 42.5(H) x 21(W) - system

(cm) 28 (L) x 28 (W) x 35 (H) - tank

• Weight: 8 kg - system 4 kg -tank

ERS-106 Quick-Change RO Systems



Filters	1st stage	2nd stage	3rd stage	4th stage	5th stage	6th stage

PURE-PRO 🔂 REVERSE OSMOSIS SYSTEM

Maintenance checking list



FAQ

Q: What is the guarantee on the PurePro system?

The PurePro system (excluding filters) is guaranteed for 1 year for material and workmanship. All defective parts will be replaced free within the first year under natural breakdown. The membrane has one year pro-rated guarantee.

Q: What factors affect the quantity and the quality of the water production?

There are four major variables to consider:

- 1. Pressure-The greater the water pressure, the better water quantity and quality it produced. Water pressure of 60 PSI is ideal.
- 2.**Temperature**-76°F is the ideal water temperature for R.O. 40°F water will cause the production of R.O. water to fall to half of that at 76°F. The maximum water temperature recommended is 85°F.
- 3.Total Dissolved Solids (TDS)-The higher the amount of dissolved contaminants in the water, the lower the quantity of water produced. A high level of TOTAL DISSOLVED SOLIDS can be overcome with additional water pressure.
- 4. Membrane-Different membranes have different characteristics. Some produce more water than others; some have better contaminant rejection capabilities; some have greater resistance to chemical abrasion for longer life. PurePro system includes TW30-1812-50 The Thin Film Composite (TFC) membranes combine the best of these characteristics and are considered the finest membrane in the world.

Q: Can the PurePro system be connected to an extra faucet?

It only takes a 1/4" tee and tubing to run the water to a refrigerator or a extra faucet. Some families run PurePro system to all of their bathrooms.

Q: What does the PurePro series drinking water taste like?

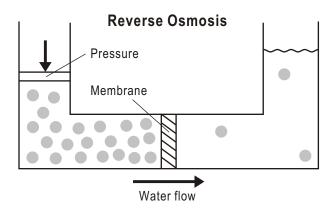
The taste of the PurePro water depends on the amount of contaminants in the tap water originally. If 95% of dissolved minerals and chemicals are removed. the R.O. water may taste like distilled water (no minerals), bottled water (low mineral), or natural spring water (moderate mineral content).

ERS-106 Quick-Change RO Systems



What is reverse osmosis

Reverse osmosis was originally designed to make sea water drinkable for the navy. It is ideal for anyone on a low sodium diet. An R.O. membrane has a pore size much smaller than bacteria virus, or the cryptosporidium parasite. When functioning properly it will remove all microorganisms from tap water and produce sterile water. Reverse osmosis is the reversal of the natural flow of osmosis. In a water purification system, the goal is not to dilute the salt solution, but to separate the pure water from the salt and other contaminants. When the natural osmotic flow is reversed, water from the salt solution is forced to pass through the membrane in the opposite direction by application of pressure-thus the term REVERSE OSMOSIS. Through this process, we are able to produce pure water by screening out the salts and other contaminants.





SYSTEM

- Turn acidic drinking water into alkali calcium ion water.
- This natural calcium, magnesium, sodium, potassiumions can be absorbed 100% by the body.

The functions of Alkaline Filter

- It is easily absorbed in the body because it has structurally smaller molecules which help the body take in more water and replenish quickly lost water.
- · Makes the water cleaner and healthier.
- This filter improves the qualities of clean water by adding necessary for proper human development and health minerals, such as Calcium, Magnesium, Sodium, Potassium and others readily found in many natural mineral waters.
- Mainly installed with RO systems to complement their absolute filtration qualities.

Technical Specifications: · Diameter: 53mm

8.00~9.50

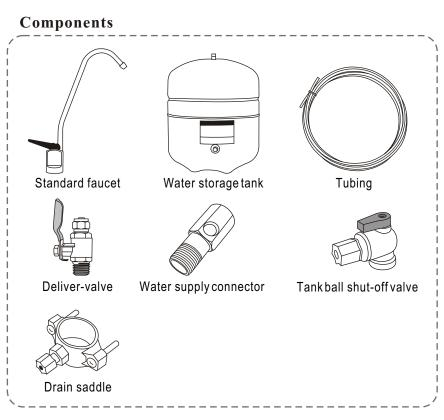
· Length: 254mm Ca²⁺: 55mg/l • Max. flow rate: 250 I/24h · Max. pressure: 6bar • Max. temperature: 51°C K⁺: 8.5mg/l

• Balance pH: pH8.00~9.50 Capacity: 3000 liters

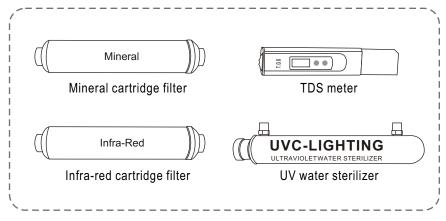
CO₃²: 8mg/l SO₄²: 0.2mg/l Cl⁻: 0.6mg/l F: 0.03mg/l

The alkaline water after the PurePro® alkaline filter has perfectly balanced proportions of minerals necessary for healthy development of the human body. The Alkaline filter changes the acidic RO water into a perfect natural alkaline water. It will reduce acidity in the body and it will produce natural calcium, magnesium, sodium and potassium ions that can be absorbed 100% in the human body.

Components & Selected filters



Selected filters



ERS-106 Quick-Change RO Systems





PURE-PRO 🔂 REVERSE OSMOSIS SYSTEM

Mg²⁺: 18mg/l Na[†]: 22mg/l

· Anions in filtered water:

Operation regulation

- A. With everything connected, turn on the water check for leaks.
- B.Make sure the storage tank shut-off valve is "OFF". Open the sink top faucet.
- C. Within a few minutes (up to 15) the water will start to run from the faucet slowly.
- D.Let the water run for at least 30 minutes. This flushes the carbon filters on first time use.
- E.After initial flushing, open the shut-off valve on the tank and close the sink top faucet.
- F. Tank will now full of water (usually 2 to 3 hours) after the tank has filled. Open the sink top faucet and drain all water until the storage tank is empty and there is only a small flow from the sink top faucet.*** DO NOTUSE FIRST TANK OF WATER.***
- G.Close the sinktop faucet. The system is now ready for use.
- H.Change filters regularly every 6 to 12 months and have the membrane checked annually.

Caution

- 1.Do not use hot water (over 45°C)!
- 2.Do not freeze the machine!
- 3. Switch off electricity and water source if away for more than 5 days. and drain outpure water.

ERS-106 Quick-Change RO Systems



Cartridge filters

Cartridge Filters Filter Description Service Life Stage 1 6 Months **S300ST** With only five micron rating. It is effective in 5 Micron removing dirt, rust and sand particles. Sediment Filter Stage 2 **S300ND** 6 Months It takes out 99% of the chlorine and organic **GAC Carbon Filter** chemicals. It provides enhanced reduction of taste, odor, and color. Stage3 **S300RD** 6 Months It takes out 99% of the chlorine and organic CTO Carbon Filter chemicals. It provides enhanced reduction of taste, odor, and color. Stage 4 A thin film composite (TFC) high quality 2 Years membrane that processes 50 gallons per day. It **TFC Membrane** remove the following hard water contaminants that may be present in your water: lead, cooper, barium, chromium, mercury, sodium, cadmium, fluoride, nitrite, nitrate, and selenium. Stage 5 NSF approved. This post carbon filter is designed 1 Year to improve taste. It removes any residual Post Carbon Filter impurities and odors from the tank and provides a finer conditioning of pure water. Stage 6 The Alkaline filter changes the acidic RO water into 1 Year a perfect Natural Alkali Calcium Ionized Water. The Alkaline Filter Alkaline filter simply gives back minerals such as ionized calcium, magnesium, sodium, potassium

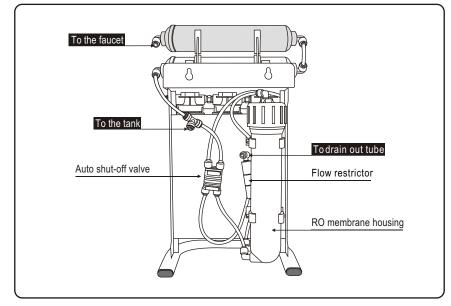
PURE-PRO REVERSE OSMOSIS SYSTEM

ERS-106 Quick-Change RO Systems

ion, which were taken away while purifying the

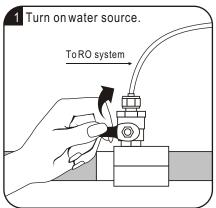


water.



ERS-106 Quick-Change RO Systems



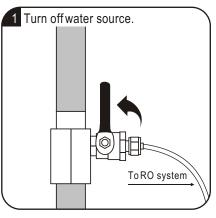








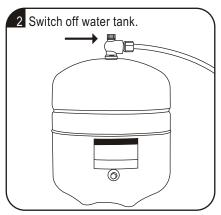
Change membrane

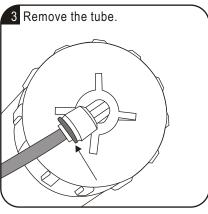


SYSTEM

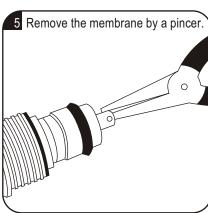
REVERSE OSMOSIS

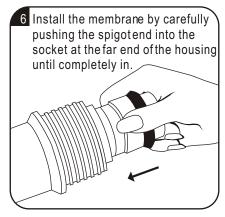
PURE-PRO











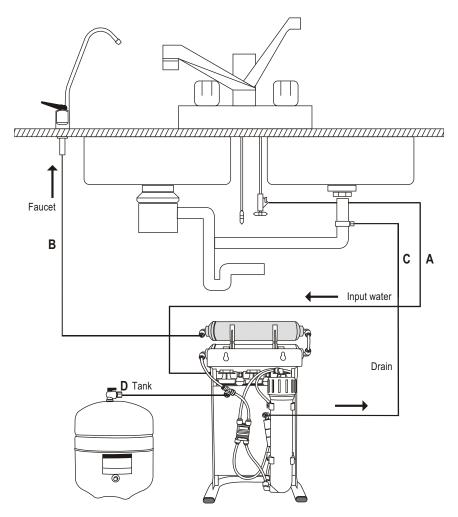
ERS-106 Quick-Change RO Systems



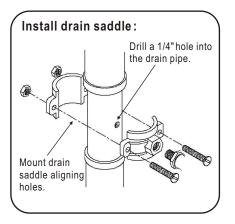
Tubing connection diagram

CONNECTING THE COLORTUBING:

- A. Connect the WHITE tubing to the water supply connector.
- B. Connect the BLUE tubing to the sink top faucet.
- C. Connect the BLACK tubing to the drain saddle.
- D. Connect the RED tubing to the storage tank.






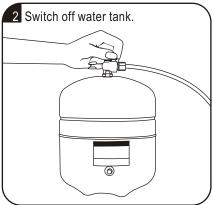


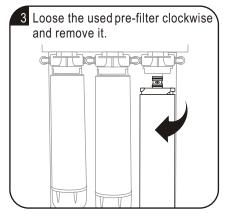
Assemble membrane: • Remove the tube. • Remove the membrane housing cap. • Install the membrane by carefully pushing the spigot end into the socket at the far end of the housing until completely in.

ERS-106 Quick-Change RO Systems

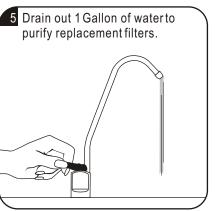












ERS-106 Quick-Change RO Systems



SYSTEM